









EFRAG compliant ESG Disclosure for SME

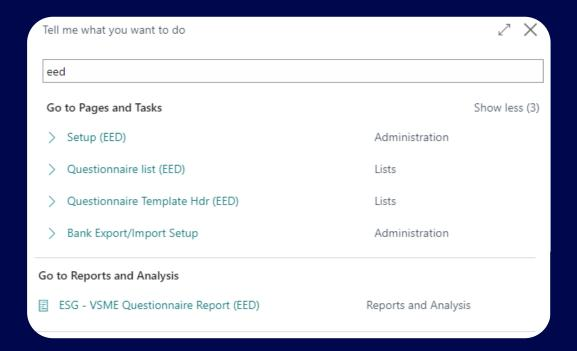
App for Microsoft Dynamics 365 Business Central

DO YOU WANT TO AUTOMATE THE MANAGEMENT OF YOUR SUSTAINABILITY QUESTIONNAIRES IN COMPLIANCE WITH EFRAG STANDARDS? DO YOU WISH TO HAVE A QUICK OVERVIEW OF THE COMPLETION STATUS OF YOUR QUESTIONNAIRES?

DO YOU NEED TO CONFIGURE PREDEFINED PACKAGES FOR MANAGING EMISSIONS AND STATISTICAL ACCOUNTS? DO YOU WANT TO CREATE DETAILED REPORTS FOR YOUR SUSTAINABILITY ACTIVITIES WITH JUST ONE CLICK?

The **EED app (EFRAG compliant ESG Disclosure for SME) by EOS Solutions** allows for the **completion of a questionnaire prepared according to the EFRAG-VSME principles** for sustainability reporting for SMEs, within Microsoft Dynamics 365 Business Central.

Here is a list of the features involved



ALT + Q and EED

Automate questionnaire compilation

reduce time and errors with automated processes and intelligent pre-configurations

Set-up sustainability data

for GHG emission calculations

Generate complete reports with one click

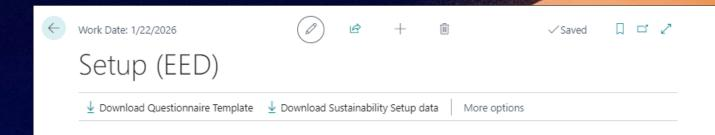
download reports in draft or final format, facilitating the sharing and presentation of results

Set-up sustainability statistical accounts

for ESG reporting

Setup

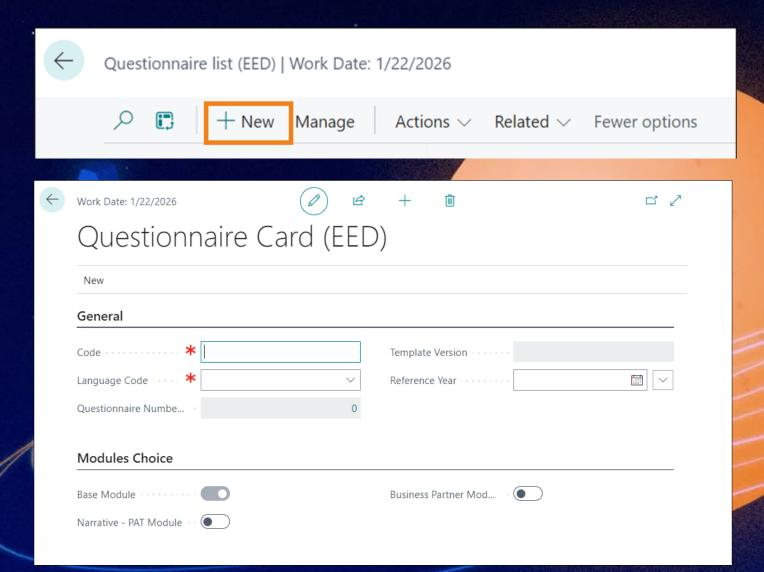




In the Setup (EED) tab, you can automatically download and apply the questionnaire template and the configuration package, which includes a generic setup of the chart of accounts, statistical accounts, and the most commonly used emission factors in Italy. The EED app (EFRAG compliant ESG Disclosure for SME) by EOS Solutions provides a configuration package that includes:

- a sustainability chart of accounts complete with emission factors for the carbon footprint calculation.
- statistical accounts for the calculation of Social, Governance, and Environmental topics that are not included in the carbon footprint calculations.

Creation of a new questionnaire



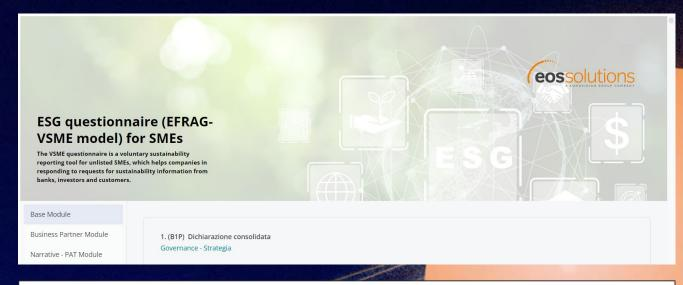
Click on "New" in the Questionnaire List to create a questionnaire.

Some fields are mandatory, while others are automatically filled in by the system.

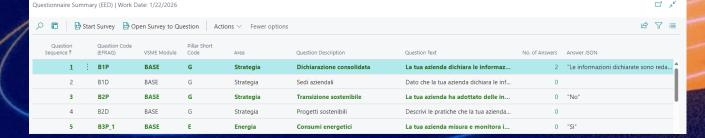
Once all the fields are completed and the module combination is set, click "New" at the top of the page to create the questionnaire based on the latest available template version.



Filling out the questionnaire





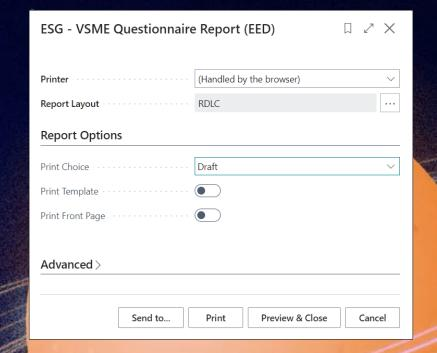


You can proceed in two different ways:

- 1. Filling out the questionnaire from the beginning: the questionnaire will be displayed starting from the header if no answers are present; otherwise, it will resume from the last completed question.
- 2. Filling out the questionnaire from a selected question: the questionnaire will be displayed starting from the question you are positioned on. In the summary, completed questions will appear in bold and green.

Creating the report





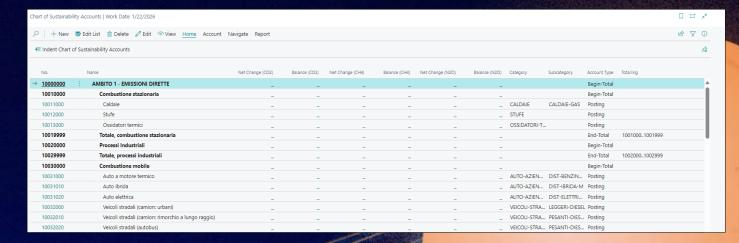
You can download the report in different formats:

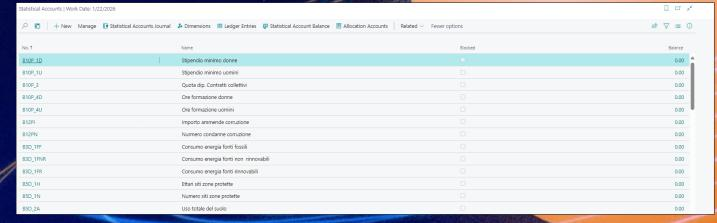
- Draft
- Definitive print
- Reprint

you can choose to print it as a draft (even if the questionnaire is not 100% complete), a final print (only if the questionnaire is 100% complete), or a reprint (after final printing)

Configuration packages







The Sustainability Chart of Accounts consists of an accounts chart dedicated solely to sustainability, sustainability categories that aim to map individual activities, and sustainability subcategories that allow for precise carbon footprint calculations through specific emission factors.

The Statistical Accounts concern all metrics of a social and governance nature, as well as environmental emissions that are not included in the carbon footprint. The statistical account indicator is associated with the corresponding question in the questionnaire, according to the VSME standard.

EED (EFRAG compliant ESG Disclosure for SME) App for Microsoft Dynamics 365 Business Central

SUBSCRIPTION

Some features of the EED (EFRAG compliant ESG Disclosure for SME) app require a subscription.

The subscription can be activated from Subscription control panel or directly from the notification messages that the system proposes, by clicking on the link that allows you to start the subscription wizard.

Contact us for more info:

www.eos-solutions.it/en/contact-support.html









